Using Ripple Effects Mapping to Give Voice to Coalition Outcomes

Rebecca Sero, Ph.D. Evaluation Specialist Associate Professor

In partnership with:

Clea Rome Director, Clallam County Assistant Professor



EXTENSION

Debra Hansen Director, Stevens County Professor

### Plan for Today

- Evaluation Focus
- Evaluation Approach
  - Overview of Ripple Effects Mapping
- Evaluation Process
- Evaluation Findings
- Final Thoughts



# **Evaluation Focus**

- Coalitions, and other community-based groups, are often complex in structure:
  - Traditional evaluation techniques less effective for capturing group outcomes
  - Value in drawing out group accomplishments and obtaining stories of their work in a group setting
- Protocol developed to measure coalition success and strategically plan for the future:
  - Ripple Effects Mapping
  - Key Informant Interviews
    - × Participant validation and follow-up

Allowed for coalition members to use their own voices to capture outcomes and impact

## **Evaluation Focus**

Focus on three food system related coalitions

- Primary goals of each coalition were similar:
  - To reduce hunger and strengthen their local or regional food system
- The coalitions included the following types of partners:

Healthcare Organizations	University Extension Service
Nonprofits	School Districts
Public Health Agencies	Public Officials
Food Banks & Pantries	Farmers & Producers
Churches	Other Relevant Individual Stakeholders



# **Evaluation Approach: Ripple Effects Mapping**

#### **Participatory Evaluation Technique**



EXTENSION

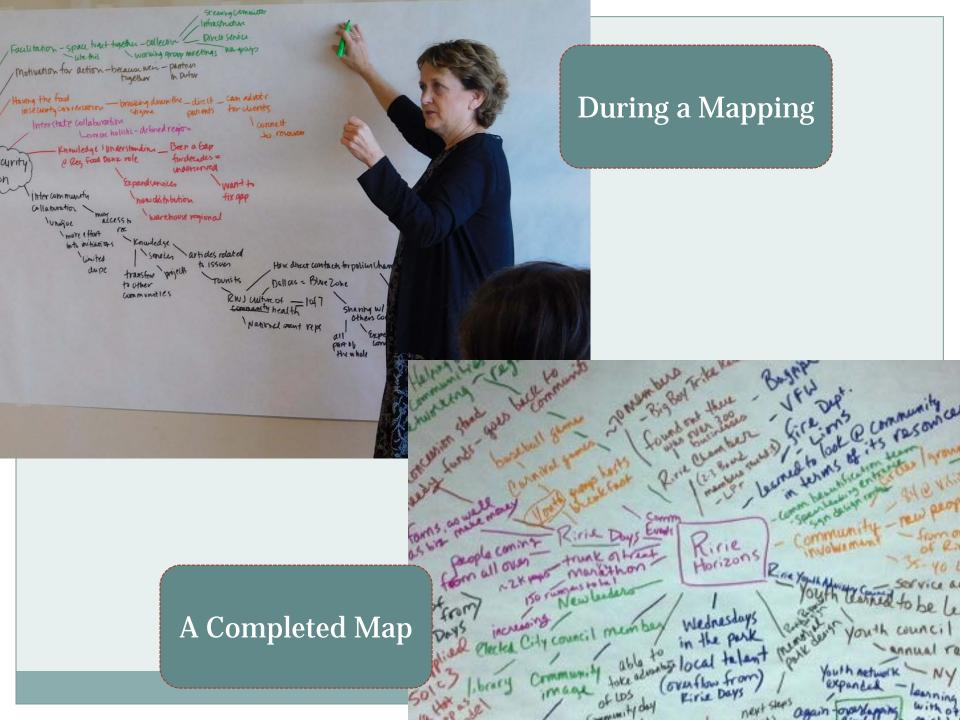
- Developed to understand both the intended and unintended results of a program or project on individuals, groups, communities, or regions
- Used to effectively evaluate the contextual work of coalitions

# **Evaluation Approach: Ripple Effects Mapping**

#### **Four Key Components**

- 1. Participatory Approach Stakeholders directly impact the process by contributing to evaluation questions, participants, and prioritization of themes
- 2. Appreciative Inquiry (AI) Questions & Interviews Through a paired-interview process, participants use positively framed questions to reflect on their coalition's work

- 3. Mind Mapping Individuals share stories, as a facilitator visually maps those stories to the wall, enabling all participants to contribute and see connections
- 4. Qualitative Data Analysis Follow-up occurs and then analysis of the data through map organization, coding, and theming



- Each of the three coalitions had similar goals:
  - To understand how their work had impacted the local food system
  - To reflect on what their future direction should be

## First Steps:

- Work with stakeholders (coalition leaders) to establish event logistics:
  - **×** Time, location, participants, recruitment

Appreciative Inquiry Questions: Developed with input from coalition leaders Tell us a story about how the Coalition has had an impact within the community.

Q

Ð



When thinking about the Coalition work, what makes you the proudest?

Are there any specific achievements or successes you are aware of?

Ģ

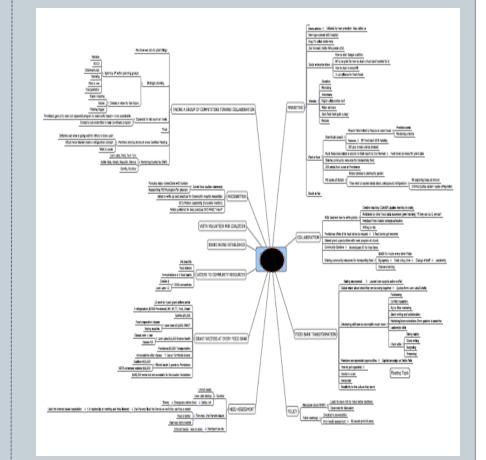
What changes in community engagement have occurred as a result of the Coalition?



What has been the most effective part of the Coalition?

## • Following the mapping:

- Digitized the wall map using Xmind Mapping Software
- Used an inductive coding process to reveal patterns and develop broad themes
- Interviewed coalition leaders to review data and perform participant validation
- Contacted key informants not at mapping to collect additional information
- Completed final analysis and reporting



- The data from each coalition was coded individually:
  This allowed for each coalition to receive a personalized report
- The process also identified uniformity across coalitions:

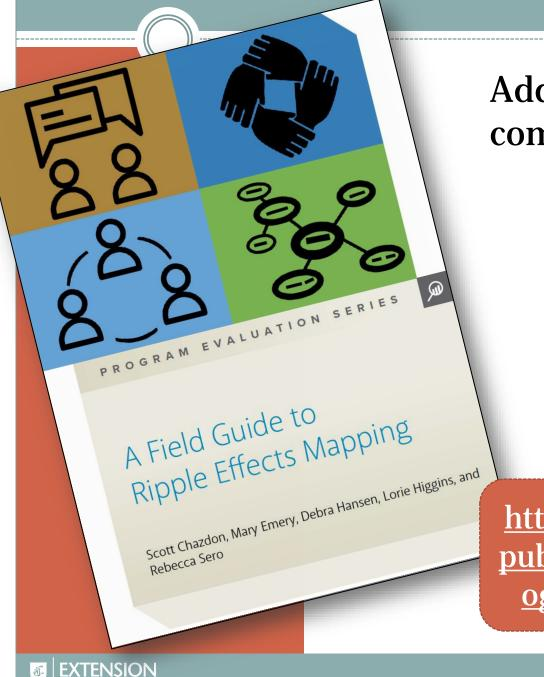
Advantage to Food System	Advantage to Local Community / Individuals	Advantage to Coalition Members
Increase Local Food Access and Availability	Knowledge and Awareness	Collaboration of Partners
Decrease Food Insecurity	Collaboration of Partners	Coalition as a Hub
Increase Awareness by Identifying Barriers & Gaps		Reduce Duplication
		Relationship Building

# **Final Thoughts**



Be open to using both inductive and deductive analysis depending upon your group. Working closely with stakeholders both prior and following the REM & interviews is critical. Using this participatory method allows for a rich and visual narrative to be collected.





# Additional questions or comments:

Rebecca Sero r.sero@wsu.edu

<u>https://www.lib.umn.edu/</u> <u>publishing/monographs/pr</u> <u>ogram-evaluation-series</u>